

Stainless Steel Valves Product Catalog



Table of Contents

About VNE	1
Neumo Ehrenberg Group	2
BUTTERFLY VALVES	
51 Series Specifications	3
51 Series Dimensions and Parts List	4
51 Series Pneumatically Operated Butterfly Valve Information	5
51 Series Part Number Sequence	6
B Series Specifications	7
B Series Dimensions and Parts List	8
B Series Pneumatically Operated Butterfly Valve Information	9
B Series Part Sequence	10
PNEUMATIC ACTUATOR VBA	
VBA Pneumatic Canister Actuator for Butterfly Valves Specifications	11
VBA Pneumatic Canister Actuator Information & Parts List	12
CHECK VALVES	
Ball Check Valves Specifications	13
Ball Check Valves Parts Breakdown & Part Number Sequence	14
Spring Check Valves Specifications	15
Spring Check Valves Parts Breakdown & Part Number Sequence	16
Air Blow Check Valve Specifications	17
Air Blow Check Valve Parts List & Part Number Sequence	18
Air Blow Check Valve Disposal Air Test Chart	19
Air Blow Check Valve Parts List	20

STAINLESS STEEL VALVES PRODUCT CATALOG

Table of Contents

BALL	VALVES
0.147	D 11.17

	2-Way Ball Valve Specifications	21
	2-Way Ball Valve Clamp & Weld Dimensions	22
	2-Way Ball Valve Parts List & Ball Valve Torque	23
	2-Way Ball Valve Mounting Kits, Stem Shaft and Aluminum Inserts	24
	3-Way Ball Valves Specifications	25
	3-Way Ball Valve Clamp & Weld Dimensions	26
	3-Way Ball Valve Parts List	27
	3-Way Ball Valve Ball Torque	28
Δ	ACTUATED BALL VALVES	
	Actuated Ball Valve Specifications	29
	Actuated Ball Valves 2-Way Spring Return Dimensions	30
	Actuated Ball Valves 3-Way Spring Return Dimensions	31
	Actuated Ball Valves 3-Way Configuration Options	32
	Actuated Ball Valves 3-Way Configuration Options	33
	Actuated Ball Valves Part Number Sequence.	34

About VNE

STAINLESS STEEL FITTINGS & MORE

VNE Corporation, located in Janesville, WI - is a leading manufacturer of stainless steel fittings, valves, and specialty related products, both for sanitary and industrial applications. VNE also offers stainless steel sanitary and industrial tubing.

VNE Corporation is dedicated to continuing the traditions that have made its parent company a success; exceptional quality, advanced manufacturing technology, great customer service, and intensive research to develop new products directly related to customer needs. Our reputation is built on these principles.

VNE serves the dairy, food processing, beverage, pharmaceutical, brewery, cosmetics, chemical, water treatment, and many other industries. All orders - large or small - receive our immediate attention and carry the quality, name, and reputation of VNE.



Neumo Ehrenberg Group

The NEUMO Ehrenberg Group

The NEUMO Ehrenberg Group is one of the World's largest privately owned manufacturers and distributors of stainless steel products and metal cutting tools. Founded in Germany in 1947 by the late Senator Henry Ehrenberg, the NEUMO Ehrenberg group employs more than 1,300 people worldwide.

The group is an integrated network of member companies operating in three core areas: Stainless Steel Flow Technology, Tooling, and Stainless Steel Trading.

In addition to sales, manufacturing and warehousing locations across three continents, the group is represented through a well-developed network of distributors in more than 40 countries.

Worldwide, the NEUMO Ehrenberg group employs people that are dedicated to turning innovative ideas into leading products and engineering services in order to increase productivity, product quality and profitability for our customers.

















Butterfly Valves

51 SERIES BUTTERFLY VALVES

Butterfly Valves are available in Manual, Air Actuated, or Air Actuated with proximity switches and 24V Solenoid Valve. Clamp or Weld ends are standard. Other connections are available upon request.

Available seat materials include Silicone, Viton®, and EPDM. Sizes range from 1" through 6". All product contact surfaces are available in either T304L or T316L stainless steel.



BUTTERFLY VALVES SPECIFICATIONS....

Size: 1" through 6" sizes

available

Materials: T304L, T316L

Finish: 20 Ra μ -in. ID

32 Ra μ -in. OD

Connections: Clamp, Buttweld, other

connections available

upon request

Seat / Seals: Silicone seats are standard -

other seats available are EPDM

and Viton®

Pressure: Maximum product

pressure 145 psi

Temperature Rating: 15° - 200° F

Maximum short time sterilization temperature

266°F EPDM 266°F Silicone 284°F Viton

ORDERING SPECIFICATIONS....

Specify: • Quantity

Product Description or

Part number

Size

Material Type

Important Features: Choice of four handles are

available.

Product Handle Type - 4 position and 12 position. Including a 12 position

locking handle.

Surface finish meets 3A, FDA and USDA standards. Seats and Seals are FDA

approved.

Valves marked with heat

numbers for full

identification and traceability. MTR'S available upon request

51 SERIES BUTTERFLY VALVES

MANUAL BUTTERFLY VALVES

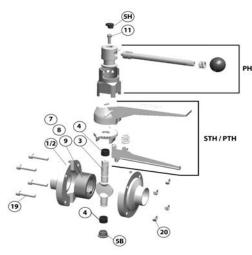
Size	Α	В	С	D	STH-L	PTH-L	PH-L	Т	Torque in-lbs
1	3.071	1.988	1.969	2.598	5.709	5.709	5.350	0.065	17
1 1/2	3.386	1.988	1.969	2.756	5.709	5.709	5.350	0.065	40
2	3.937	2.519	2.047	2.992	5.709	5.709	5.350	0.065	78
2 1/2	4.528	3.051	2.205	3.150	5.709	5.709	5.350	0.065	111
3	5.040	3.582	2.283	3.307	5.709	5.709	6.420	0.065	160
4	6.063	4.685	2.520	4.094	5.709	5.709	6.420	0.083	280
6	8.858	6.567	3.150	5.118	*	*	7.280	0.109	531

STH-L/PTH-L/PH-L

C column = Weld face to face dimension D column = Clamp face to face dimensions Locking trigger handle (LTH) dimensions match the stainless trigger handle (STH)

PARTS LIST

Item Part Number Description					
nem	Part Number	Description			
1	51-BVP-1-(SIZE)*	Clamp Body			
2	51-BVP-2-(SIZE)	Weld Body			
3	51-BVP-3-(SIZE)	Disc			
4	51-BVP-4-(SIZE)	ABS Bush			
5B	51-BVP-5B-(SIZE)**	ABS Cap Plug (bottom)			
5H	51-BVP-5H-(SIZE)**	ABS Cap Plug (handle)			
7	51-BVP-7-(SIZE)	Silicone Seat (red)			
8	51-BVP-8-(SIZE)	EPDM Seat (red)			
9	51-BVP-9-(SIZE)	Viton® Seat (green)			
11	51-BVP-11-(SIZE)	Handle Screw			
19	51-BVP-19-(SIZE)	Bolt			
20	51-BVP-20-(SIZE)	Nut			
STH	51-BVP-STH-(SIZE)**	12 position stainless trigger handle			
LTH	51-BVP-LTH-(SIZE)**	12 position stainless locking trigger handle			
PTH	51-BVP-PTH-(SIZE)**	12 position polymer trigger handle			
PH	51-BVP-PH-(SIZE)**	4 position pull handle			
	51-BVP-RPRKT-(SIZE)-ELASTOMER***				



^{*} Available with 4 position pull handle only

^{*} To order above items in T316L stainless steel add a 6 before size. IE: 51-BVP-3-6-(SIZE)

^{**} Included in handle kit - handle screw, cap plug (handle)

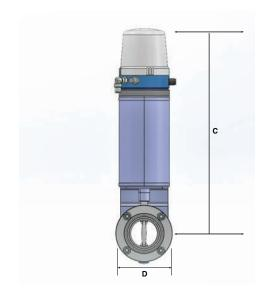
^{***} Repair kit includes seat and 2 teflon bushings

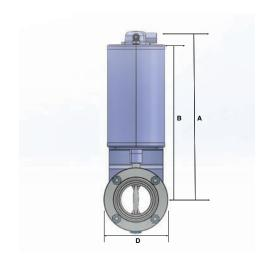
51 SERIES BUTTERFLY VALVES

PNEUMATICALLY OPERATED BUTTERFLY VALVE INFORMATION

- · Corrosion resistant 304 stainless steel body
- · Polished surface finish and sanitary construction allows for easy cleaning
- · Air to open, spring to close is standard
- · Unique design provides higher torque at final closing of disc
- One actuator fits 1" through 4" valves
- Air pressure required 72.5-145 psi to operate
- Temperature rating of actuator 15° 170°F
- · No spare parts required
- Maintenance free actuator

Reference the pneumatic actuator VBA section on pages 11-12 for detailed specifications.

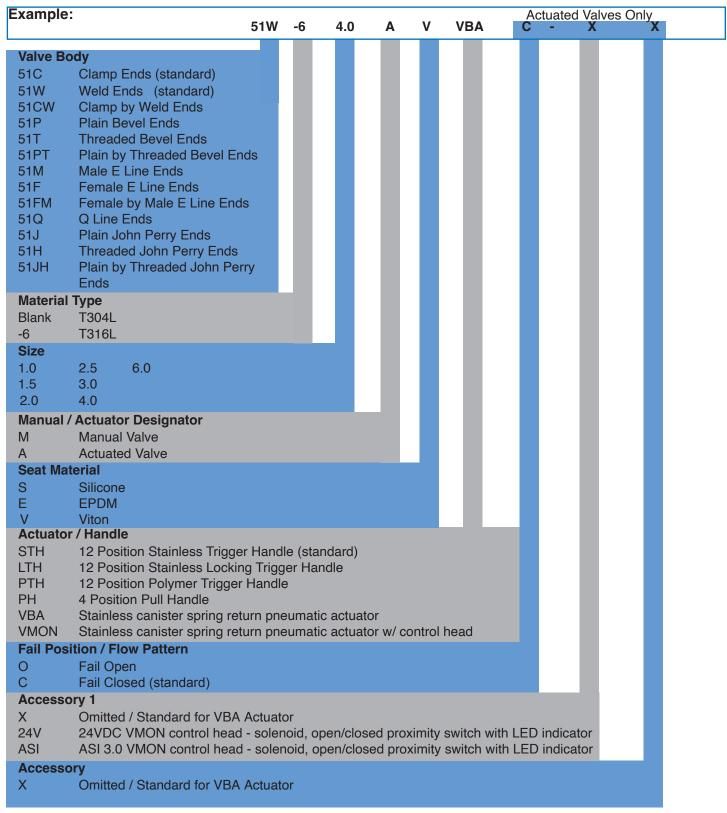




DIMENSIONAL CHART

Size	Α	В	С	E
1	9.928	9.082	13.748	3.071
1 1/2	10.090	9.244	13.910	3.386
2	10.360	9.514	14.180	3.937
2 1/2	10.638	9.792	14.458	4.528
3	10.939	10.093	14.759	5.040
4	11.404	10.558	15.224	6.063

51 SERIES BUTTERFLY VALVE - PART NUMBERING



Rack and pinion or fully electric actuators available. Call VNE for sizing.

Namur mounted solenoid valves available on R&P actuators. Call VNE for options.

Butterfly Valves

"B"SERIES BUTTERFLY VALVES

The "B" series butterfly valves are in the process of being discontinued. The valves will be limited to the supply available on hand or currently in production. Repair and maintenance components such as seats, stem bushings, manual handles, actuators and actuator accessories will still be available for purchase. The 51 series butterfly valves are readily available as an alternative option. If you have any questions regarding this transition please contact your regional sales manager.



BUTTERFLY VALVES SPECIFICATIONS....

Size: 1" through 4" sizes

available

Materials: T304, T316

Finish: 20 Ra μ -in. ID

32 Ra μ -in. OD

Connections: Clamp, Buttweld, other

connections available

upon request

Seat/Seals: Silicone seats are standard-

other seats available are

EPDM and Viton®

Pressure: Maximum product

pressure 145 psi

Temperature Rating: 15° - 200° F

Maximum short time sterilization temperature

266°F EPDM 266°F Silicone 284°F Viton

ORDERING SPECIFICATIONS....

Specify: • C

Quantity

Product Description or

Part number

Size

· Material Type

Important Features: All stainless handle with

eight positions is

standard. Each position is set in 45° increments

Surface finish meets 3A,

FDA and USDA standards. Seats and

Seals are FDA approved

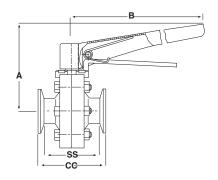
Valves marked with heat numbers for full identification and traceability. MTR's

and traceability. MTR's available upon request

"B" SERIES BUTTERFLY VALVE

Manual Butterfly Valve

Size	СС	SS	Α	В	# of Bolts
1	2.812	1.812	4.593	7.000	4
1 1/2	2.812	1.812	4.718	7.000	4
2	2.812	1.812	4.937	7.000	6
2 1/2	3.375	2.375	5.156	7.000	6
3	3.750	2.750	5.375	7.000	6
4	4.000	2.750	5.937	7.000	8



PART NUMBER SEQUENCE WHEN ORDERING MANUAL VALVES

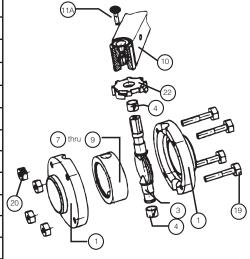
Clamp Connections / Silicone Seat - EGCCB-(Valve Size) Weld Ends / Silicone Seat - EGSSB-(Valve Size)

Note: To order above items in T316L add a 6 before size (Ex: EGSSB-6-Size) Note: If other Elastomer is required add suffix as follows: (E) EPDM (V) Viton®

Parts List

Item	Part Number	Description
1	*BVP-B-96-1-(SIZE)	Body Half-Weld End
1A	*BVP-B-96-1A-(SIZE)	Body Half-Bevel Seat Thread**
2	*BVP-B-96-2-(SIZE)	Body Half-Clamp**
3	*BVP-B-96-3-(SIZE)-H	Disc
4	BVP-B-96-4-(SIZE)-H	Telfon Bushing (2 required)
7	BVP-B-96-7-(SIZE)-H	Seat - Silicone - Orange
8	BVP-B-96-8-(SIZE)-H	Seat - EDPM - Black
9	BVP-B-96-9-(SIZE)-H	Seat - Viton® - Dark Blue
10	BVP-B-96-10	All Stainless Handle
11A	BVP-B-96-11A	Allen Head Handle Seat Screw
19	BVP-B-96-19	Bolts for Body Half
19L	BVP-B-96-19L	Long Bolts for Mounting Actuator Bracket**
20	BVP-B-96-20	Nuts for Body Half
20A	BVP-B-96-20A	Wing Nuts for Body Half**
20AS	BVP-B-96-20AS	Wing Nuts for 3" Body Half Only**
22	BVP-B-96-22	Handle Seat

^{*}To order above items in T316L stainless steel add a 6 before size. IE: BVP-B-96-1-6-SIZE



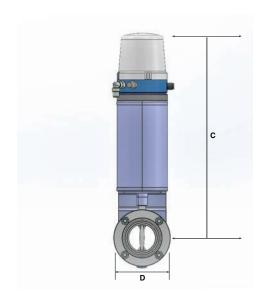
^{**}Item not shown in drawing


"B" SERIES BUTTERFLY VALVES

PNEUMATICALLY OPERATED BUTTERFLY VALVE INFORMATION

- · Corrosion resistant 304 stainless steel body
- · Polished surface finish and sanitary construction allows for easy cleaning
- · Air to open, spring to close is standard
- · Unique design provides higher torque at final closing of disc
- One actuator fits 1" through 4" valves
- Air pressure required 72.5-145 psi to operate
- Temperature rating of actuator 15° 170°F
- · No spare parts required
- · Maintenance free actuator

Reference the pneumatic actuator VBA section on pages 11-12 for detailed specifications.

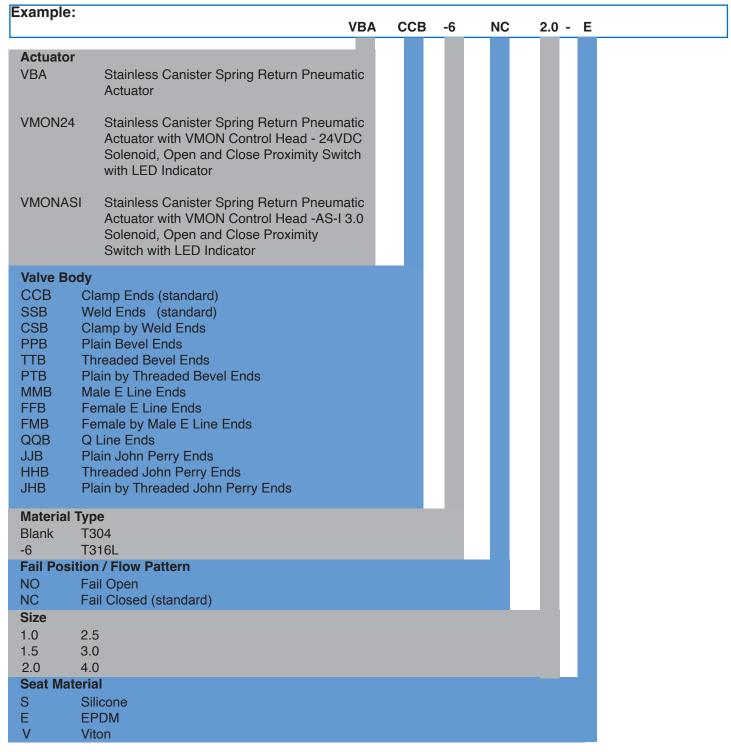




DIMENSIONAL CHART

Size	Α	В	С	D
1	9.833	8.987	13.653	2.953
1 1/2	10.012	9.166	13.832	3.188
2	10.377	9.531	14.197	3.656
2 1/2	10.526	9.680	14.346	4.094
3	10.748	9.902	14.568	4.531
4	11.371	10.525	15.191	5.672

"B" SERIES BUTTERFLY VALVE PNEUMATICALLY OPERATED - PART NUMBERING



Rack and pinion or fully electric actuators available. Call VNE for sizing.

Namur mounted solenoid valves available on R&P actuators. Call VNE for options.

Pneumatic Actuator VBA

VBA Pneumatic Canister Actuator for Butterfly Valves

The latest innovation in VNE actuation technology is the VBA pneumatic actuator. The VBA comes standard with a visual position dome indicator allowing for local confirmation of open and close position. The position dome indicator can accommodate twin M12 threaded proximity sensors for remote position indication. The VBA pneumatic actuator allows for easy adaptation of control heads which can include open and close LED position indication controlled by two integrated position sensors combined with an integral solenoid.



VBA PNEUMATIC ACTUATOR SPECIFICATIONS....

Size: One actuator fits

1" through 4" sizes

Materials: T304

Finish: Polished

Pressure: Minimum - 72.5 PSI

Maximum - 145 PSI

Air Connector:

Thread/Push
To Connect

1/8" BSP x 1/4"

ORDERING SPECIFICATIONS....

Specify:

- Quantity
- Product Description or Part number
- Size and type of valve being mounted to

Note: Mounting brackets are purchased separately, please see part number section for details.

Important Features: Compact design

Robust stainless steel construction

Direct drive shaft with double bearing

Optimized power tranmission

Greater torque at opening and seating positions

High Reliability - Tested to 1,000,000 cycles

Built in position indicator

Holding devices for proximity switches included

VBA PNEUMATIC CANISTER ACTUATOR INFORMATION

- The VBA canister actuator item ACT-VBA comes with the visual indicator kit as standard
- The visual indicator kit item ACT-VBA-VISKIT includes the components necessary to mount the visual position dome indicator. It also includes the push to connect air connector and four M10 bolts to mount the valve bracket.
- Valve brackets are sold separately for the 51 series butterfly valves. If you need assistance identifying which bracket is required, please contact VNE.
- The ACT-VBA actuator (introduced January 2020) is a direct replacement for the ACT-AP-NE-B actuator.

Parts List

Item	Part Number	Description
1	ACT-VBA	Actuator spring return + visual indicator kit
2	ACT-VBA-VISKIT	Visual indicator kit
3	51-BVP-VBA-BRACKET-1.0-2.5	51 series Butterfly Valve bracket 1" - 2.5"
4	51-BVP-VBA-BRACKET-3.0	51 series Butterfly Valve bracket 3"
5	51-BVP-VBA-BRACKET-4.0	51 series Butterfly Valve bracket 4"
6	BVP-B-96-VBA-BRACKET	B series Butterfly Valve bracket 1.0" - 4.0"

^{*} Repair kit contains items 3, 6, & 8







51-BVP-VBA-BRACKET-1.0-2.5 51-BVP-VBA-BRACKET-3.0 51-BVP-VBA-BRACKET-4.0



BVP-B-96-VBA-BRACKET

Check Valve

BALL CHECK VALVES

Check Valves are widely used for both sanitary and industrial applications to prevent backflow of product.

Ball Check Valves are designed to allow full product flow during processing. Once the product flow stops the ball rolls back to the seat at inlet preventing back flow. Ball Check Valves are commonly used with liquid products and installed horizontally. Sizes range 1 1/2" - 3".



ORDERING SPECIFICATIONS....

BALL CHECK VALVE SPECIFICATIONS....

Size: 1 1/2" through 3" sizes

available

Materials: T316L

Finish: 32 Ra μ -in. ID/OD

Connections: Clamp, Buttweld, other

connections available

upon request

Seats / Seals: Buna ball and seats are

standard - other seats available are Viton®. Metal detectable and EPDM are available as a special option Specify: • Quantity

Product Description or

Part number

Size

Important Features:

Precision machined seat to ensure positive shut off

Two-piece design construction for easier alignment during installation

Conform to 3A Sanitary
Standards for vacuum
breakers and check valves.
Standard number 58-02.
Certificate authorization
number 3573. Seats and seals

are FDA approved.

Valves marked with heat numbers for full identification and traceability. MTR'S are available upon request

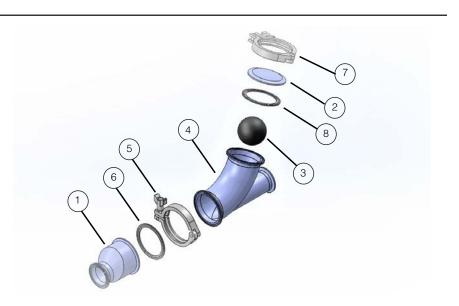
Ball Check Valve

PARTS BREAKDOWN

- 1. Seat body (Clamp)
- 1W. Seat body (Weld)
- 2. Cap
- 3B. Ball-(Buna-N)
- 3V. Ball-(Viton®)
- 4. Angle body
- 4W. Angle body-(Weld)
- 5. Body clamp
- 6B. Body gasket-(Buna-N)
- 6V. Body gasket-(Viton®)
- 7. Cap clamp
- 8B. Cap gasket-(Buna-N)
- 8V. Cap gasket-(Viton®)

BCV-RPRKT (size) - (elastomer) includes

items 3 & 8



PART NUMBER SEQUENCE WHEN ORDERING COMPLETE VALVE:

Clamp connections EG45BY-6 (valve size)
Weld ends E45BYWW-6 (valve size)

Note: If Viton® elastomers are required, add "V" after size

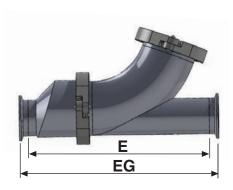
Metal detectable elastomer options are available. Please contact VNE for details.

PART NUMBER SEQUENCE WHEN ORDERING REPLACEMENT PARTS:

BCV (item number) - (valve size)

Example: BCV3B-1.5 = Buna-N ball for 1.5 valve

	Actual Size	Overall Length		
Valve Size	Ball	EG Clamp	E Weld	Approx. Wt. Lbs.
1 1/2	2.125	10.000	9.000	4.80
2	2.625	11.000	10.000	6.30
2 1/2	3.312	14.125	13.125	10.20
3	3.312	13.625	12.625	11.50



Check Valves

SPRING CHECK VALVE

Check Valves are widely used for both sanitary and industrial applications to prevent backflow of product.

Spring Check Valves are designed to prevent fluid from flowing back and to create a positive shutoff. They are commonly used with liquid products and installed in the vertical position.



ORDERING SPECIFICATIONS....

Specify:

- Quantity
- · Product Description or Part number
- Size

SPRING CHECK VALVE SPECIFICATIONS....

Size: .5" through 4" sizes available

Materials: T316L

Finish: 32 Ra *μ*-in. ID/OD

Connections: Clamp, Buttweld, other

connections available

upon request

Seats / Seals: EPDM and Viton® are

standard. Metal detectable, silicone and Kalrez®, are available as a special option.

Pressure: Maximum product pressure

145 psi

Temperature Rating: 0° - 200° F **Important Features:**

One piece stem with O-Ring construction. (easy seal replacement and positive shut off)

Conform to 3A Sanitary Standards for vacuum breakers and check valves. Standard number 58-02. Certificate authorization

number 3573. Seats and seals

are FDA approved.

Valves marked with heat numbers for full identification and traceability. MTR'S are available upon request

SPRING CHECK VALVE

PARTS BREAKDOWN

- 1. Lower body (Body)
- 2. Stem (2.0 thru 4.0 have guide fingers)
- 3. Spring (3-5 psi) (Available upon request)
- 3L. Spring Light (1-3 psi) Standard
- 4. O -Ring standard Viton
- 5. Stem guide
- 6. Upper body (Bonnet)
- 7. Body Clamp .5" and .75" = 13MHHM1.5 H Body Clamp 1.0" and 1.5" = 13MHHM2.5 - H

Body Clamp 2.0" = 13MHHM3.0 - H

Body Clamp 2.5" = 13MHHM4.0 - H

Body Clamp 3.0" = 13MHHM5.0 - H

Body Clamp 4.0" = 13MHP6.0

8. Clamp Gasket .5" and .75" = EG40V 1.5

Clamp Gasket 1.0" and 1.5" = EG40V 2.5

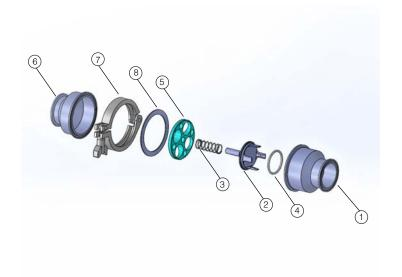
Clamp Gasket 2.0" = EG40V 3.0

Clamp Gasket 2.5" = EG40V 4.0

Clamp Gasket 3.0" = EG40V 5.0

Clamp Gasket 4.0" = EG40V 6.0

45-SCV-RPRKT (size) -(elastomer) includes iems 3, 4, & 8



PART NUMBER SEQUENCE WHEN ORDERING COMPLETE VALVE:

45 (spring check) C (clamp) 6 (T316L) 2.0 (size) V (seat material) Example: 45C - 6 2.0 - V

When requesting O-Ring changes add the following to the end of part number

Note: V=Viton E=EDPM S=Silicone Metal detectable elastomer options are available. Please contact VNE for details

PART NUMBER SEQUENCE WHEN ORDERING REPLACEMENT PARTS:

45-SCV (item number) - (valve size)

Example: 45-SCV1C-1.5 = Lower body clamp for 1.5 valve

	Overall		
Valve Size	Standard Clamp	Weld and Other	Approx Wt. Lbs.
1/2	3.500	A.O.R.	2.20
3/4	3.500	A.O.R.	2.20
1	4.125	A.O.R.	3.50
1 1/2	4.562	A.O.R.	3.50
2	5.062	A.O.R.	5.40
2 1/2	5.375	A.O.R.	6.00
3	6.125	A.O.R.	6.25
4	8.125	A.O.R.	16.00



Check Valves

AIR BLOW CHECK VALVE

Check Valves are widely used for both sanitary and industrial applications to prevent backflow of product.

Air Blow Check Valves are designed to evacuate lines of product or CIP solutions. Air Blow Check Valves are made of T316L Stainless Steel



ORDERING SPECIFICATIONS....

AIR BLOW CHECK VALVE SPECIFICATIONS....

Size: 1.5" through 4" sizes available

Materials: T316L

Finish: 32 Ra *μ*-in. ID/OD

Connections: Clamp end only

Seats / Seals: EPDM seats are standard.

Other seats available are

Viton®

Specify: Quantity

· Product Description or

Part number

Size

Important Features:

Fail Safe Operation - backflow of product or CIP solution prevented by simple air to open, spring to close operation

Easy Assembly / Disassembly Clamp connections permit quick disassembly and assembly for replacing Filter Media, cleaning or inspection

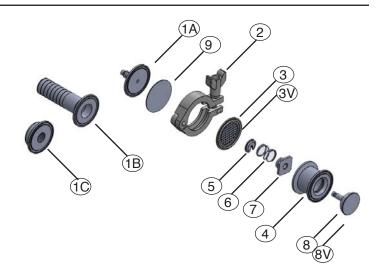
Conform to 3A Sanitary Standards for vacuum breakers and check valves. Standard number 58-02. Certificate authorization number 3573. Seats and seals are FDA approved.

Valves marked with heat numbers for full identification and traceability. MTR'S are available upon request

AIR BLOW CHECK VALVE

PARTS LIST

- 1A. Air Line Quick Disconnect fits all sizes.25" Standard / .375" Available
- 1B. Rubber Hose Barb = EG14RT-6L1.01" Standard / Other sizes available upon request
- 1C. FNPT Thermometer Cap = EG23B-6L1.0.5" Standard / Other sizes available upon request
- 2. Clamp fits all sizes = 13MHHM1.5
- 3. 1.5" EPDM Perforated Disc fits all sizes*
- 3V. 1.5" Viton® Perforated Disc fits all sizes*
- 4. Valve Body
- 5. Spring Retainer fits all sizes
- 6. Spring fits all sizes
- 7. Stem Guide fits all sizes
- 8. EPDM Stem fits all sizes
- 8V. Viton® Stem fits all sizes
- 9. Filter Disc fits all sizes (50 / PKG)
- * ABV-RPRKT-(elamstomer) includes items 3, 7, 8, & 9
- * Hole diameter of disc: .1/2517 Micron equivalent



PART NUMBER SEQUENCE WHEN ORDERING COMPLETE VALVE

EG62A-6L SIZE = "A" Connection

EG62B-6L SIZE = "B" Connection (shown)

EG62C-6L SIZE = "C" Connection


For Viton® Add "V" to end of part number

PART NUMBER SEQUENCE WHEN ORDERING REPLACEMENT PARTS:

ABV (item number) - (valve size)

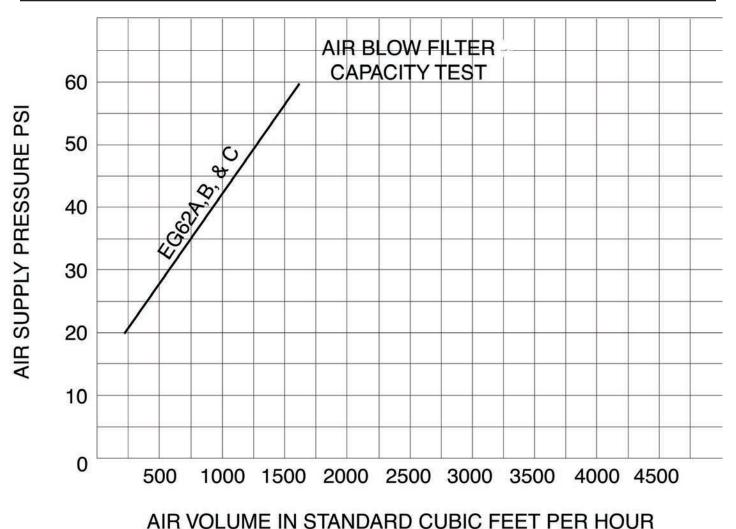
Example: ABV1A - .25 = .25" Air line quick disconnect (fits all sizes)

		verall Lengt	<u>h</u>	Approx. Wt. Lbs.				
Valve Size	EG62A	EG62B	EG62C	EG62A	EG62B	EG62C		
1 1/2	2.500	4.875	2.000	1.20	1.25	1.30		
2	2.500	4.875	2.000	1.35	1.40	1.45		
2 1/2	2.500	4.875	2.000	1.45	1.50	1.55		
3	2.500	4.875	2.000	1.65	1.70	1.75		
4	2.500	4.875	2.000	2.15	2.20	2.25		



AIR BLOW CHECK VALVE

DISPOSABLE AIR FILTER MEDIA CAPACITY TEST



Note: The Air Blow Check Valve must be used with a Filter Disc. These Filter Discs are available in packages of 50.

AIR BLOW CHECK VALVE

BALL CHECK WITH AIR BLOW CHECK VALVE

- · Air Blow Check Valves are commonly used on ball check valves to evacuate lines of product or CIP solutions
- · Easy assembly and disassembly of Air Blow Check Valve
- Buna Ball Check Valve offered standard with EPDM Air Blow Check Valve with Viton® options

PARTS LIST

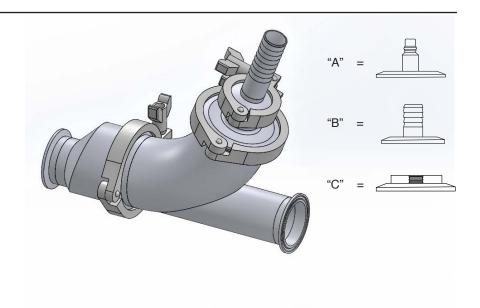
CLAMP

EG45ABA-6 SIZE = "A" Connection EG45ABB-6 SIZE = "B" Connection EG45ABC-6 SIZE = "C" Connection

WELD

E45WWABA-6 SIZE = "A" Connection E45WWABB-6 SIZE = "B" Connection E45WWABC-6 SIZE = "C" Connection

*For Viton® Ball, Stem, and Elastomers Add "V" to end of part number



^{*} For parts list and dimensional information see individual components

* For use on Ball Check Valves: 1 1/2" Ball Check Valve uses 2 1/2" Air Blow Valve

2" Ball Check Valve uses 3" Air Blow Valve 2 1/2" Ball Check Valve uses 4" Air Blow Valve 3" Ball Check Valve uses 4" Air Blow Valve

2 - Way Ball Valves

2 - WAY BALL VALVES

Ball Valves are used in a wide variety of high pressure applications. Two factors make them popular. First, a full unrestricted flow that allows no product restrictions through the valve. Second, the three piece design and the removal of a minimal number of bolts allows service to be performed without removing the complete valve from the line.

VNE offers two way ball valves made of T316 (CF8M) stainless steel. PTFE seats are easily removed. Clamp and Weld ends are standard. Other connections are available upon request. 1/2" through 4" sizes are available.

VNE offers many options on automated ball valves.



BALL VALVES SPECIFICATIONS....

Size: 1/2" through 4" sizes

available

Materials: Passivated 316 Stainless Steel

(ASTM A351, CF8M)

Finish: 20 Ra μ -in. ID

Connections: Clamp, Buttweld, Orbital Weld,

other connections available

upon request

Seat / Seals: Dyneon TF 1641 PTFE

Cavity filler, fully encapsulated

Pressure: 1/2"- 1" 1,000psi

1 1/2"- 2" 1,000psi 2 1/2"-4" 600 psi

Temperature Rating: -65° to 320° F

ORDERING SPECIFICATIONS....

Specify: • Quantity

Product Description or

Part number

Size

Important Features: 3-piece design

Maintenance and servicing is made easy with removal of a minimal number of bolts

Locking device handle

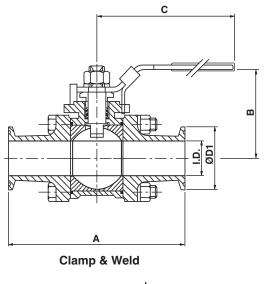
ISO-5211 pad - Air Actuated mounting kits available

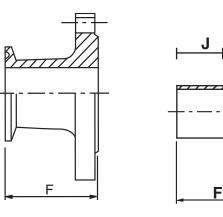
Conform to 3A sanitary standards for Ball-Type valves. Standard number 68-00. Certificate authorization number 3511. Seat and seals are FDA approved.

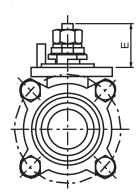
Valves marked with heat numbers for full identification and traceability. MTR'S are available upon request

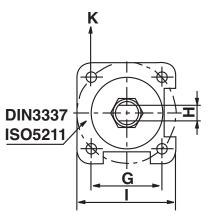
CLAMP AND WELD VALVES

PART NUMBER EG90CC-6-SIZE = Clamp E90AWF-6-SIZE = Orbital Weld E90WW-6-SIZE = Weld









CLAMP & WELD DIMENSIONS

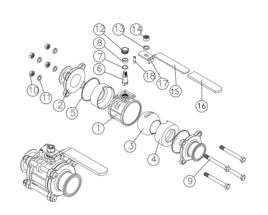
SIZE	ISO-													
INCH	5211	Α	В	С	I.D	OD	OD1	Е	F	G	Н	I	J	K
1/2	F03	3.503	2.362	5.197	0.370	0.500	0.984	0.709	1.291	1.000	0.196	1.456	0.750	10-24
3/4	F03	3.976	2.559	5.197	0.620	0.750	0.984	0.728	1.437	1.000	0.196	1.456	0.750	10-24
1	F04	4.488	2.717	6.496	0.870	1.000	1.984	0.886	1.575	1.170	0.256	1.653	0.875	10-24
1 1/2	F05	5.511	3.504	7.638	1.370	1.500	1.984	1.165	1.713	1.390	0.334	1.968	0.875	1/4-20
2	F06	6.141	3.819	7.638	1.870	2.000	2.516	1.165	1.803	1.390	0.334	1.968	0.875	1/4-20
2 1/2	F07	7.756	5.000	9.921	2.370	2.500	3.047	1.752	2.205	1.950	0.472	2.834	1.375	5/16-18
3	F07	9.015	5.315	9.921	2.870	3.000	3.579	1.752	2.539	1.950	0.472	2.834	1.750	5/16-18
4	F10	9.567	6.260	13.110	3.834	4.000	4.682	1.921	2.386	2.830	0.630	3.740	1.250	3/8-16

Also available with orbital weld end connections. Contact VNE for dimensions.

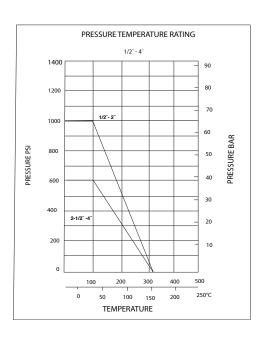
CLAMP AND WELD VALVES

PARTS LIST

Part Number	Description	Material	Qty
BALL-1-(SIZE)	Body	ASTM-A351	1
BALL-2C-(SIZE)	Clamp End	ASTM-A351	2
BALL-2W-(SIZE)	Weld End	ASTM-A351	2
BALL-3-(SIZE)	Ball	A351-CF8M	1
BALL-4-(SIZE)*	Seat	PTFE	2*
BALL-5-(SIZE)*	Gasket	PTFE	2*
BALL-6-(SIZE)	Stem	AISI-316	1
BALL-7-(SIZE)*	Thrust Washer	PTFE	1*
BALL-8-(SIZE)*	Stem Packing	PTFE	1*
BALL-9-(SIZE)	Bolt	AISI-304	4
BALL-10-(SIZE)	Hex Nut	AISI-304	4
BALL-11-(SIZE)	Bolt Washer	AISI-304	4
BALL12-(SIZE)	Gland	AISI-304	1
BALL-13-(SIZE)	Washer	AISI-304	1
BALL-14-(SIZE)	Nut	AISI-304	1
BALL-15-(SIZE)	Handle	AISI-304	1
BALL-16-(SIZE)	Plastic Cover	Plastic	1
BALL-17-(SIZE)	Lock Device	AISI-304	1
BALL-18-(SIZE)	Stop Pin	AISI-304	1
BALLREPAIRKIT-(SIZE)	Repair Kit	Teflon	*Items above



^{** 4&}quot; size valves will have 6 bolts, 6 hex nuts, and 6 washers



BALL VALVE TORQUE....

2- Way full port stainless steel 316 sanitary ball valve clamp weld-end.

1/2"	- Breakaway Torque	42	In-LBS
3/4"	- Breakaway Torque	58	In-LBS
1"	- Breakaway Torque	83	In-LBS
1 1/2"	- Breakaway Torque	150	In-LBS
2"	- Breakaway Torque	298	In-LBS
2 1/2"	- Breakaway Torque	512	In-LBS
3"	- Breakaway Torque	685	In-LBS
4"	- Breakaway Torque	996	In-LBS

^{*}To convert In/LBS to FT/LBS - x.083

^{*} items included in the repair kit.

ACTUATION MOUNTING ACCESSORIES

ISO 5211 MOUNTING KITS - T304 STAINLESS STEEL

Mounting kits are utilized when automating the VNE 2-way ball valves. Although VNE offers full automation packages sometimes it is required to use a specific brand actuator specified by the end user that we are not able to provide. These mounting kits will assist with mounting to any pneumatic or electric actuator with an ISO 5211 mounting pad and offset square or double star drive shaft. Mounting kit includes the bracket and drive coupler made from T304 Stainless steel. Stainless steel mounting hardware (bolts, threaded studs, washers, nuts) can be provided separately.

Part Number	ISO Pad	Bracket Height	G Din mm	nension inches
BALLACTMOUNTKIT5/.75	F03, F04, F05	1.496	9	0.354
BALLACTMOUNTKIT- 1.0	F04, F05, F07	1.496	11	0.433
BALLACTMOUNTKIT- 1.5/2.0	F04, F05, F07	1.575	14	0.551
BALLACTMOUNTKIT- 2.5/3.0	F07, F10, F12	2.756	17	0.669
BALLACTMOUNTKIT- 4.0	F07, F10, F12	2.756	22	0.866





STEM SHAFT / ALUMINUM INSERTS

Stem shaft inserts are utilized when the drive coupler of a mounting bracket or direct mount valve stem does not match the exact dimensions of the actuator drive shaft. Stem shaft inserts come in common ISO 5211 drive shaft dimensions and are made from aluminum. Other sizes, shapes and materials are available upon request.

Part Number	ID Dimension	OD Dimension		
INSERT .354 X .433	9 mm	11 mm		
INSERT .354 X .551	9 mm	14 mm		
INSERT .433 X .551	11 mm	14 mm		
INSERT .433 X .669	11mm	17 mm		
INSERT .551 X .669	14 mm	17 mm		
INSERT .551 X .866	14 mm	22 mm		
INSERT .669 X .866	17 mm	22 mm		
INSERT .669 X 1.063	17 mm	27 mm		
INSERT .866 X 1.063	22 mm	27 mm		



3 - Way Ball Valves

3 - WAY BALL VALVES

Ball Valves are used in a wide variety of high pressure applications. A full unrestricted flow allows no product restrictions through the valve. Thus, allowing easy diversion.

VNE offers three way ball valves made of T316 (CF8M) stainless steel. With PTFE seats are easily removed. Clamp and Weld ends are standard. Other connections are available upon request. 1/2" through 4" sizes are available.

VNE offers many options on automated valves.



BALL VALVES SPECIFICATIONS....

Size: 1/2" through 4" sizes

available

Materials: Passivated 316 Stainless Steel

(ASTM A351, CF8M)

Finish: 20 Ra μ -in. ID

Connections: Clamp, Weld, other

connections available

upon request

Seat / Seals: Dyneon TF 1641 PTFE

Cavity filler, fully encapsulated

Pressure: 1/2"- 2" 1,000psi

2 1/2"- 3" 600psi 4" 400 psi

Temperature Rating: -65° to 320° F

ORDERING SPECIFICATIONS....

Specify: • Quantity

Product Description or

Part number

Size

Important Features: 100% Tested

Locking device handle

ISO-5211 mounting pads standard on all valves

Repair kits are available

Full Port L and T flow configurations are standard

Conform to 3A sanitary standards for Ball-Type valves. Standard number 68-00. Certificate authorization number 3511. Seat and seals

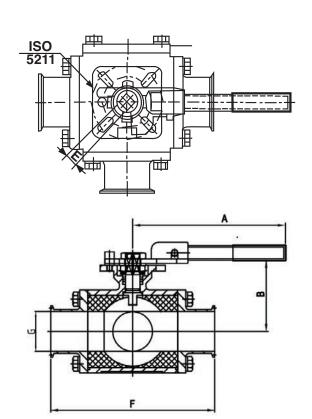
are FDA approved.

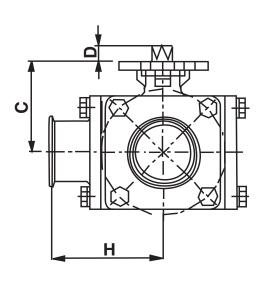
Valves marked with heat numbers for full identification and traceability. MTR'S are available upon request

3 - WAY BALL VALVES

Clamp and Weld Valves (L Port) Part Number EG93CCC - 6 - Size = Clamp L Port Part Number E93WWW - 6 - Size = Weld L Port

Clamp and Weld Valves (T Port) Part Number EG93CCC - 6 - Size- T = Clamp T Port Part Number E93WWW - 6 - Size- T = Weld T Port





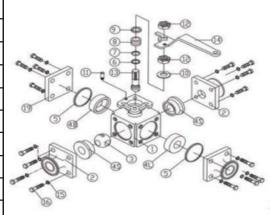
Size / Inch	ISO-5211	Α	В	С	D	E	F	G	Н
1/2	F03/F04	4.764	3.071	1.752	0.354	0.354	4.646	0.370	2.322
3/4	F03/F04	4.764	3.228	1.890	0.354	0.354	5.000	0.620	2.500
1	F04/F05	5.394	3.543	2.323	0.433	0.433	6.000	0.870	3.000
1 1/2	F05/F07	7.165	4.173	2.835	0.551	0.551	6.890	1.370	3.445
2	F05/F07	7.165	4.516	3.228	0.551	0.551	7.480	1.870	3.740
2 1/2	F07/F10	14.606	4.291	3.976	0.669	0.669	8.976	2.370	4.213
3	F10/F12	15.984	5.276	4.941	0.886	0.866	10.236	2.870	4.803
4	F10/F12/F14	15.984	5.630	5.354	0.886	0.866	11.417	3.834	6.280

3 - Way Ball Valves

CLAMP AND WELD VALVES

PARTS LIST

Part Number	Description	Material	Qty
BALL-3-1-(SIZE)	Body	A351-CF8M	1
BALL-3-2C-(SIZE)	Clamp End	A351-CF8M	3
BALL-3-2W-(SIZE)	Weld End	A351-CF8M	3
BALL-3-3-(SIZE)	L-Port Ball	A351-CF8M	1
BALL-3-3-(SIZE)-T	T-Port Ball	A351-CF8M	1
BALL-3-4L-(SIZE)*	Seat Large	PTFE	2
BALL-3-4S-(SIZE)*	Seat Small	PTFE	1
BALL-3-4B-(SIZE)*	Seat Back	PTFE	1
BALL-3-5(SIZE)*	Gasket	PTFE	2
BALL-3-6-(SIZE)*	Thurst Washer	PTFE	1
BALL-3-7-(SIZE)*	O-Ring	VITON	1
BALL-3-8-(SIZE)*	Stem Packing	PTFE	1
BALL-3-9-(SIZE)	Ring	AISI-316	1
BALL-3-10-(SIZE)	Bevel Washer	AISI-304	1
BALL-3-11-(SIZE)	Stop Pin	AISI-316	1
BALL-3-12-(SIZE)	Nut	AISI-304	2
BALL-3-13-(SIZE)	Stem	AISI-316	1
BALL-3-14-(SIZE)	Handle	AISI-304	1
BALL-3-15-(SIZE)	Washer	AISI-304	16
BALL-3-16-(SIZE)	Bolt	AISI-304	16
BALL-3-17-(SIZE)	Prevailing Device	AISI-304	1
BALL-3-18-(SIZE)	Nut Handle	AISI-304	1
BALL-3-19-(SIZE)	Body Cap .	A351-CF8M	1
BALL-3-20-(SIZE)	Plain Washer	AISI-304	1
BALL-3-KIT-(SIZE)	Repair Kit	PTFE/VITON	*items above



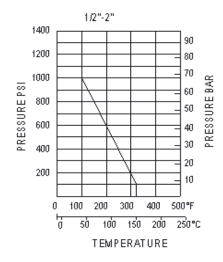
^{*} items included in the repair kit

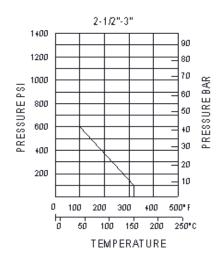
BALL VALVE TORQUE...

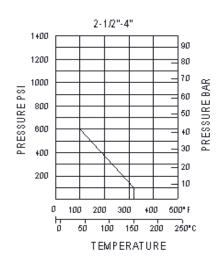
3-Way full port stainless steel 316 sanitary ball valve clamp and weld end. To convert In / LBS to Foot LBS X .083.

1/2"	-	Breakaway Torque	79	In-Lbs
3/4"	-	Breakaway Torque	85	In-Lbs
1"	-	Breakaway Torque	110	In-Lbs
1 1/2"	-	Breakaway Torque	290	In-Lbs
2"	-	Breakaway Torque	680	In-Lbs
2 1/2"	-	Breakaway Torque	1287	In-Lbs
3"	-	Breakaway Torque	1770	In-Lbs
4"	-	Breakaway Torque	2200	In-Lbs

WORKING PRESSURE CHARTS








Actuated Ball Valves

ACTUATED BALL VALVES

Ball Valves are used in a wide variety of high pressure applications. A full unrestricted flow allows no product restrictions through the valve. Thus, allowing easy diversion.

VNE offers 2-way and 3-way ball valves made of T316 (CF8M) stainless steel. Ball Valves are available in Manual, Pneumatically Actuated, and Electrically Actuated versions. We also offer a full line of control options. Limit switches, Solenoids, and Positioners can be included with your automated valve assembly. VNE Ball Valves feature PTFE seats that are easily removed. Clamp and Weld ends are standard. Other connections are available upon request.

VNE offers many options on automated valves.



BALL VALVES SPECIFICATIONS....

Size: 1/2" through 4" sizes

available

Materials: Passivated 316 Stainless Steel

(ASTM A351, CF8M)

Finish: 20 Ra μ -in. ID

Connections: Clamp, Buttweld, Orbital Weld,

other connections available

upon request

Seat / Seals: Dyneon TF 1641 PTFE

Cavity filler, fully encapsulated

Pressure: Reference applicable manual

valve specifications

Temperature Rating: Reference applicable manual

valve specifications

ORDERING SPECIFICATIONS....

Specify: • Quantity

Product Description or

Part number

Size

· Material Type

Important Features:

100% Tested

Available with pneumatic and

electric actuators

Conform to 3A sanitary

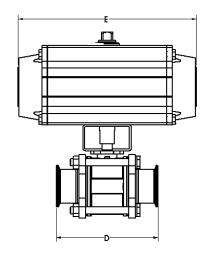
standards for Ball-Type valves.

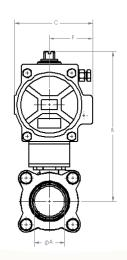
Standard number 68-00.

Certificate authorization number 3511. Seat and seals

are FDA approved

Valves marked with heat numbers for full identification and traceability. MTR'S are available upon request





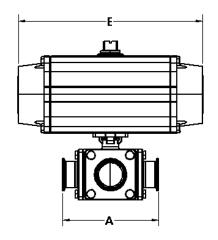
DIMENSIONS 2-WAY SPRING RETURN ACTUATED VALVE

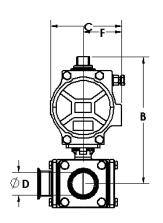
Valve Part Number Clamp									
End Valve	Size	Α	В	С	D	Е	F	Weight	Cv Value
90C.5C/52-5SC-XX	1/2	0.370	6.177	2.790	3.504	5.490	1.610	4.16	9
90C.75C/52-5SC-XX	3/4	0.620	6.355	2.790	3.976	5.490	1.610	4.46	26
90C1.0C/63-5SC-XX	1	0.870	6.814	3.170	4.488	6.380	1.770	6.75	61
90C1.5C/75-5SC-XX	1 1/2	1.370	8.074	3.720	5.512	8.150	2.070	12.70	193
90C2.0C/100-5SC-XX	2	1.870	9.264	4.850	6.142	10.690	2.680	22.80	432
90C2.5C/115-5SC-XX	2 1/2	2.370	12.489	5.390	7.756	12.910	2.870	41.88	728
90C3.0C/125-5SC-XX	3	2.870	13.302	5.830	9.016	14.410	3.150	51.40	1125
90C4.0C/161-5SC-XX	4	3.834	15.629	7.350	9.567	16.930	3.940	111.20	1986

DIMENSIONS 2-WAY AIR TO AIR ACTUATED VALVE

Valve Part Number Clamp End Valve	Size	A	В	С	D	E	F	Weight	Cv Value
90C.5C/32DC-XX	1/2	0.370	5.214	2.790	3.504	5.590	0.885	2.62	9
90C.75C/52DC-XX	3/4	0.620	6.355	2.790	3.976	5.490	1.610	2.92	26
90C1.0C/52DC-XX	1	0.870	6.374	3.170	4.488	6.380	1.610	5.03	61
90C1.5C/63DC-XX	1 1/2	1.370	7.424	3.720	5.512	8.150	1.770	9.02	193
90C2.0C/75DC-XX	2	1.870	8.304	4.850	6.142	10.690	2.070	11.66	432
90C2.5C/85DC-XX	2 1/2	2.370	11.069	4.290	7.756	12.910	2.360	25.35	728
90C3.0C/85DC-XX	3	2.870	11.412	4.290	9.016	14.410	2.360	32.03	1125
90C4.0C/115DC-XX	4	3.834	13.639	7.350	9.567	16.930	2.870	63.91	1986

Dimensions shown are for assemblies sized for 80 PSI air supply. 1.2 Safety factor for clean liquid products. 90C part number designates a clamp end valve. -XX Designates no solenoid, control top or positioner. See part number structures on page 34 for designators for other end connections, fail positions and add on accessories.





DIMENSIONS 3-WAY SPRING RETURN ACTUATED VALVE

Valve Part Number Clamp End Valve	Size	Α	В	С	D	E	F	Weight	Cv Value
93C.5C/63-5S1-XX	1/2	4.646	5.712	3.170	0.370	6.380	1.770	7.59	L=8 T=6
93C.75C/63-5S1-XX	3/4	5.000	5.850	3.170	0.620	6.380	1.770	8.29	L=17 T=13
93C1.0C/75-5S1-XX	1	6.000	6.933	3.720	0.870	8.150	2.070	13.70	L=25 T=19
93C1.5C/100-5S1-XX	1 1/2	6.890	8.405	4.850	1.370	10.690	2.680	27.40	L=62 T= 46
93C2.0C/125-5S1-XX	2	7.480	10.448	4.290	1.870	9.650	2.360	47.01	L=148 T=92
93C2.5C/161-5S1-XX	2 1/2	8.976	12.716	7.350	2.370	16.930	3.940	93.04	L=247 T=156
93C3.0C/161-6S1-XX	3	10.236	13.681	7.350	2.870	16.930	3.940	110.04	L=351 T=230
93C4.0C/181-6S1-XX	4	11.417	15.274	8.040	3.834	18.980	4.020	133.10	Contact VNE

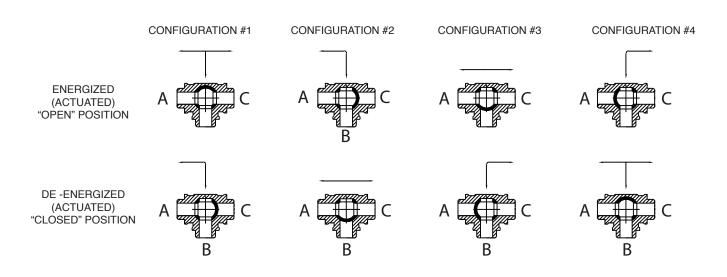
DIMENSIONS 3-WAY AIR TO AIR ACTUATED VALVE

DIMENSIONS WAT ALL									
Valve Part Number Clamp End Valve	Size	A	В	С	D	E	F	Weight	Cv Value
93C.5C/52D1-XX	1/2	4.646	5.272	2.790	0.370	5.490	1.610	6.25	L=8 T=6
93C.75C/52D1-XX	3/4	5.000	5.410	2.790	0.620	5.490	1.610	7.25	L=17 T=13
93C1.0C/52D1-XX	1	6.000	5.843	2.790	0.870	5.490	1.610	9.25	L=25 T=19
93C1.5C/75D1-XX	1 1/2	6.890	7.445	3.720	1.370	8.150	2.070	19.51	L=62 T= 46
93C2.0C/85D1-XX	2	7.480	8.558	4.290	1.870	9.650	2.360	21.39	L=148 T=92
93C2.5C/115D1-XX	2 1/2	8.976	10.726	5.390	2.370	12.910	2.870	45.75	L=247 T=156
93C3.0C/115D1-XX	3	10.236	11.691	5.390	2.870	12.910	2.870	62.75	L=351 T=230
93C4.0C/140D1-XX	4	11.417	13.584	6.630	3.834	15.790	3.540	96.46	Contact VNE

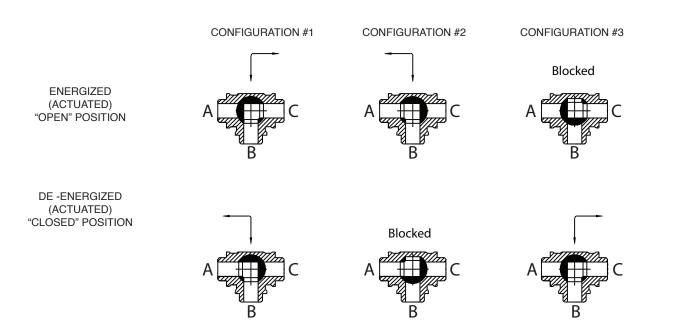
Dimensions shown are for assemblies sized for 80 PSI air supply. 1.2 Safety factor for clean liquid products. 93C part number designates a clamp end valve. -XX Designates no solenoid, control top or positioner. See part number structures on page 34 for designators for other end connections, flow configurations and add on accessories.

3-WAY BALL VALVE CONFIGURATION OPTIONS Standard Actuator (CW to Close, CCW to Open)

T-Port Design



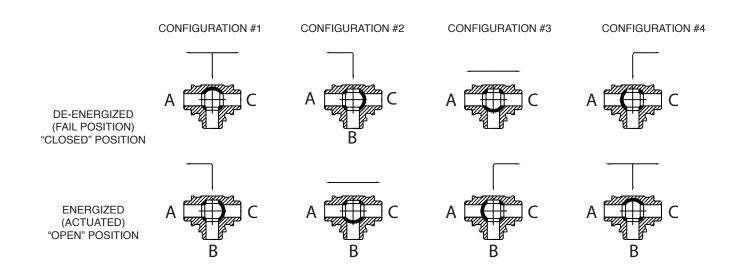
L-Port Design



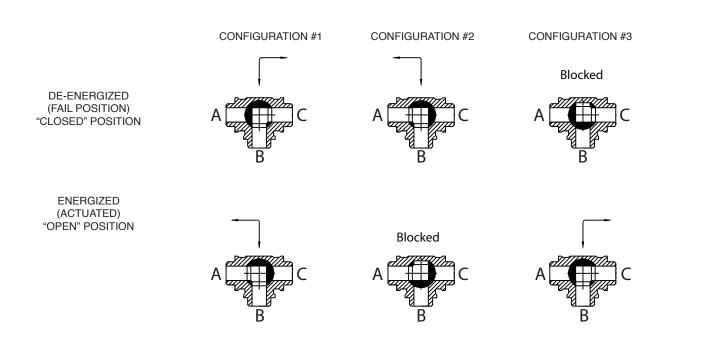
180° rotation actuators allowing for 2 or 3 position control are available upon request

3-WAY BALL VALVE CONFIGURATION OPTIONS Reverse Actuator (CCW to Close, CW to Open)

T-Port Design

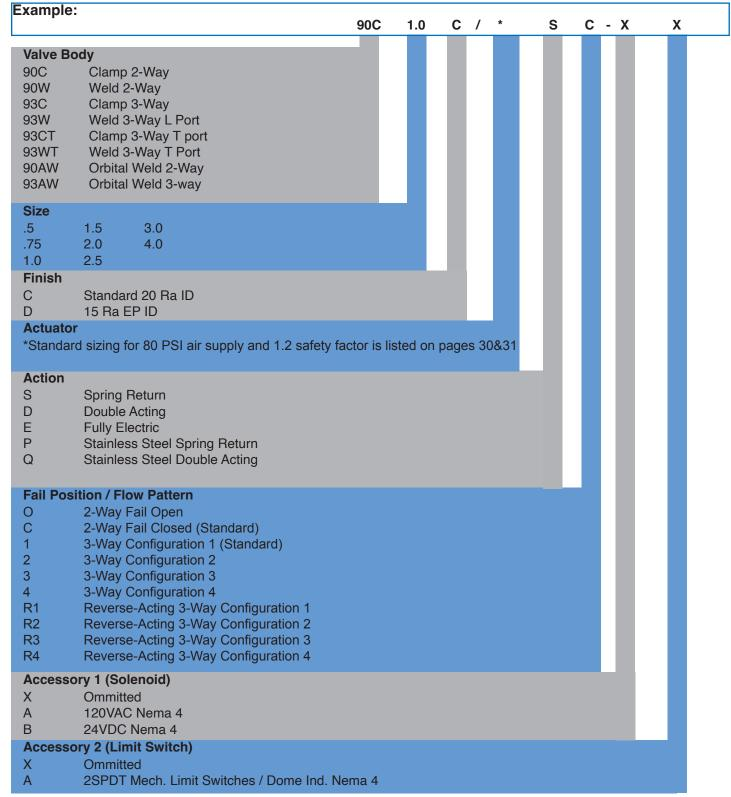


L-Port Design



180° rotation actuators allowing for 2 or 3 position control are available upon request

ACTUATED BALL VALVE PART NUMBERING



Call to discuss our full line of automated valve accessories.

^{*}Conditions such as pressure, temperature, type of media, amount and kind of suspended material in the media, and frequency of operation all affect proper actuator sizing.

NEUMO EHBENBERG GROU

GLOBAL LOCATIONS



NEORO CHEROCAL PROVING

\$41,000,000,000,000 fact that the field by Pile. traded in higher energies TOTAL STREET, SEC. SECTION AND



ACMINIONS METHOD ST.

Box 1988 CO. Backette. Section 24 Section 25 April 2015 Franchiscopy and religion in comtrades recognized resolutions. Market 1



section that the court

Mary Control of the Control \$40 miles (\$1.40 doi:10.00) Committee of the property of the party MODEL SHOW



Administration Co., Lot., Sec.

Self-Million Officials (Inc.) NAME AND DESCRIPTION OF Edd whilespin on Telephone Service Control and 1875 March 1



Milestoletine Bride. ANY THE RESIDENCE OF ST NAME AND ADDRESS OF THE Citiza integration for STREET, SALES

Marketing Company of the

ALC: NO. OF THE PARTY.

是国籍国籍法 CONTRACTOR STATE constitution in the same

the state of the same NAME AND POST OFFICE ADDRESS OF hidden with the engineer. Annual Contract of



Mail Committee

54.5.60% 660.00% Y1 850 900 600 Principle (CERT STATEMENT) B. Model of Gentle and Professional Section 1 man complete the control MARK.



March Street, Street

to the second state AND THE WAY CASE SERVED AND SERVED. help Person against street Market St.



MODERN Training

MET AND PROPERTY AND ADDRESS. Per Add College (C.) I felt integralization in Charles and the



Services Project to South Agent

Trades Society THE COLUMN TWO PERSONS For HERSTEINE NAME OR ADDRESS OF THE PARTY OF Collection.



No. - ONL-COS VERSIONS but contained electrics. Edings described glasses as work and the restored BOOK HARD



Demokratick Debuts

ALL MANAGEMENTS Tree 440 light time. It from them there had made reconstruction of the Section 1997



Sci., Scille Say Alexand Proc. PROPERTY AND INC. NAME OF TAXABLE PARTY. Total scientificant at 1 managine to 8



Charles S. Ch.

but you are no had not to ALC: 44 (46) 11 (46) (46) Charles to the device shall be ----STREET, STREET, STREET,



HOUSE Business William

40 CO (100 CO) have the bridge time. Third reconciliation. STREET, STREET market and



SECURE AND LAND

No. 198 St. 800 Model time 114 through the day. thick we make without references and security CHARLES MINISTER



Constitution of the constitution

the state of decision with Co. - 13 (C. 1044 - F. 104) 1909 400 870 910 description of the last District Control of



No. 1004-07-14-24-26 Non-September 18, 54-56-

terminal control but. COLUMN TO SERVICE AND ADDRESS OF THE PARTY O